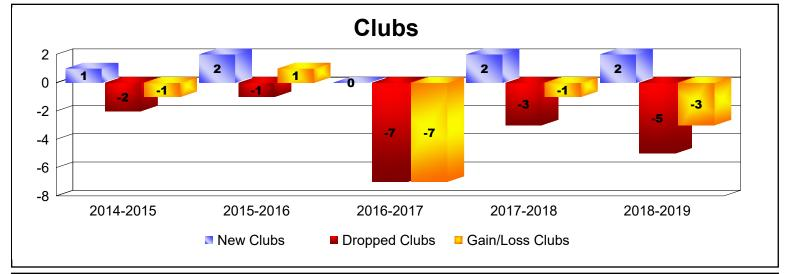
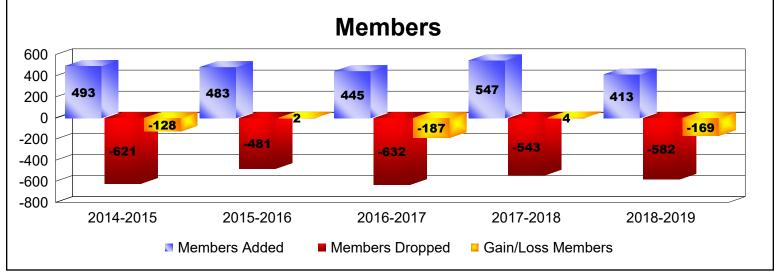
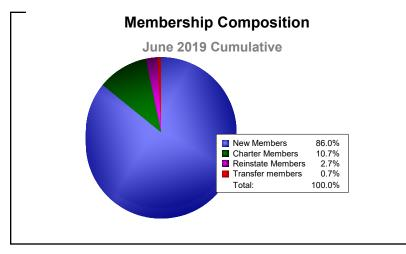
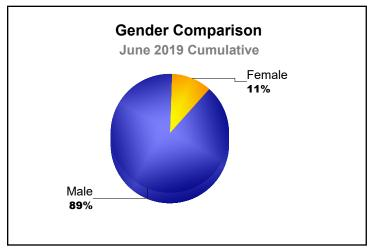
District 356 F
As of June 2019 Cumulative

Year	New Clubs	Dropped Clubs	Gain/ Loss Clubs	New Members	Charter Members	Reinstate Members	Transfer Members	Total Member Added	Total Members Dropped	Gain/ Loss Members
2014-2015	1	-2	-1	442	33	13	5	493	-621	-128
2015-2016	2	-1	1	423	41	13	6	483	-481	2
2016-2017	0	-7	-7	424	6	15	0	445	-632	-187
2017-2018	2	-3	-1	465	52	24	6	547	-543	4
2018-2019	2	-5	-3	355	44	11	3	413	-582	-169
Average	1	-4	-2	422	35	15	4	476	-572	-96









MBR0065 Page 1 of 1 10/23/2019 1:29:20PM